

GAL Country Profiles

100

50

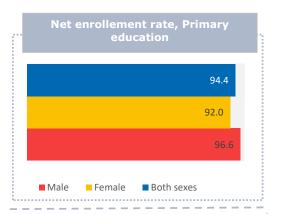
Indonesia

as of October 2022

ECONOMIC INDICATORS

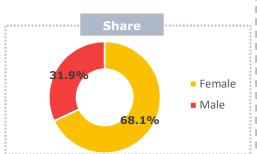
Indicators	Value
GDP growth (annual %)	3.7
GDP per capita (current US\$)	4292
Unemployment rate (%)	3.8

EDUCATION

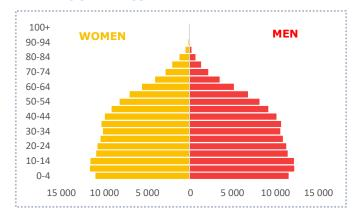


ADULTS LACKING LITERACY SKILLS

8,098,351



DEMOGRAPHICS



Out-of-school

Adolescents, lower

secondary

Female

Total population

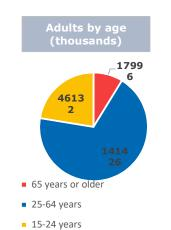
276,362,000

Median age of population

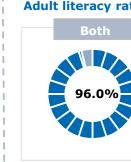
29.4

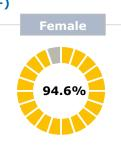
Population growth

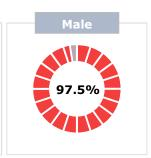
1



Adult literacy rate (15+)





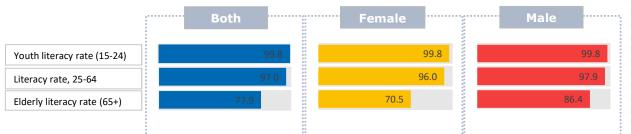


LITERACY RATES BY AGE

Both sexes

0.6 0.6 0.6

Children, primary



1.1 1.2 1.4

Youth, upper

secondary

Male

EDUCATION FUNDING

Government expenditure on education (% GDP)

3.49

Government expenditure on ALE (% expenditure on education)

2%-3,9%