GAL Country Profiles

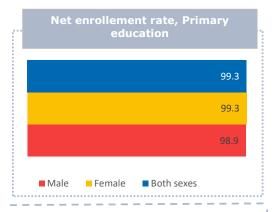
Egypt

as of October 2022

ECONOMIC INDICATORS

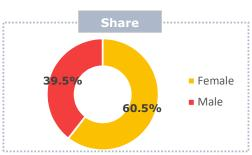
Indicators	Value
GDP growth (annual %)	3.3
GDP per capita (current US\$)	3876
Unemployment rate (%)	5.9

EDUCATION

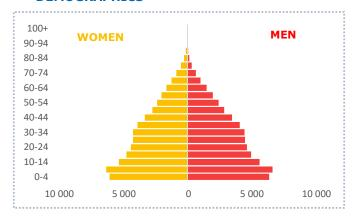


ADULTS LACKING LITERACY SKILLS

18,565,576



DEMOGRAPHICS



Total population

104,258,000

Median age of population

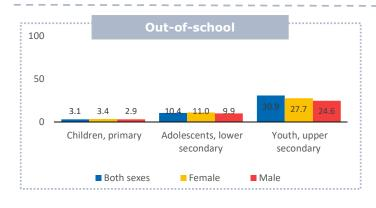
23.9

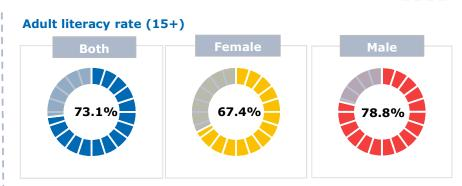
Population growth

1.9

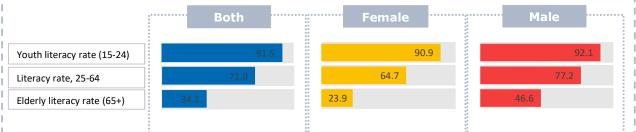
Adults by age (thousands) 5663 1728 7 4604 0 65 years or older 25-64 years

15-24 years









EDUCATION FUNDING

Government expenditure on education (% GDP)

2.48

Government expenditure on ALE (% expenditure on education)

Grand Total